SHADING ENCLOSURES

Shades are wonderful when we need them, but when not in use, wouldn't it be nice if they could be hidden from sight? Well, they can! WT Shade offers a variety of options for Shade Enclosures which allow you to create a fully encased area for your shades to roll-up inside. Shade Enclosures include **Shade Pockets**,

Bottom Closures and Closure Mounts.

Shade Pockets come in two sizes and are compatible with all of our Shading Systems and Light Blocking Accessories. Made of lightweight extruded aluminum or galvanized steel, **Shade Pockets** are available with or without **Tile Support** and can be installed above or below the ceiling line.

Bottom Closure is a small flap that can be added to the bottom of a pocket to completely conceal the Shading System hardware from view. Requiring no tools to install, Bottom Closure simply hooks on to the bottom of the Shade Pocket.



Building your own gypsum or sheet-rock pocket? Installing Closure Mount inside your construction provides a place for Bottom Closure to hook onto. Like Shade Pocket, our Closure Mount is available with or without Tile Support.



The above illustration is for illustrative purposes and may not represent the products in real life scenarios.

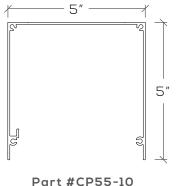
Color Accuracy is not quaranteed in print or on screen.

AVAILABLE COLORS:

5"X 5" POCKET

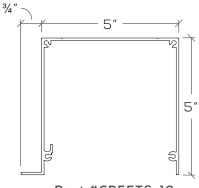
<u>Content</u>: Aluminum Alloy

- White -10
- ♦ Standard Available Length: 10' (120")
- Can be precut to specified sizes or shipped in full length pieces.
- ◆ Compatible End Cap: CPE55-10



COMPATIBLE SHADING SYSTEMS:

H100 SO O MOUNT H100 SLIM
H200 SO O SLIM
H200 SLIM
MR150 SO O MOUNT
MR150 SLIM
MR250 SLIM



Part #CP55TS-10 5"x 5" Pocket with Tile Support



5"x 5" Pocket

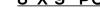
POCKET END CAPS

Pocket End Caps can be attached to the end of a Shade Pocket, creating a clean finished look while concealing exposed hardware.

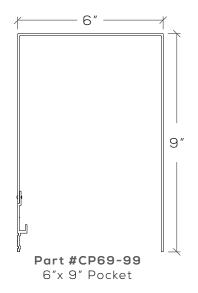
Part #CPE55-10 End Cap for CP55-10 & CP55TS-10

AVAILABLE COLORS:

6"X 9" POCKET



- ♦ Standard Available Length: 10' (120")
- Recommended for above ceiling installations.

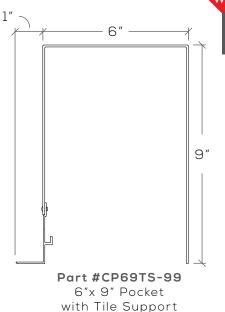


COMPATIBLE SHADING SYSTEMS:

H200 PIGGYBACK SOLOMOUNT
MR150 PIGGYBACK SOLOMOUNT
MR250 PIGGYBACK SLIM

Content:

20 gauge galvanized 1018 CRS steel, with Closure Mount (#CM or #CMTS) secured using Rivets.





To download individual data sheets on these accessories and more, please visit WTShade.com.

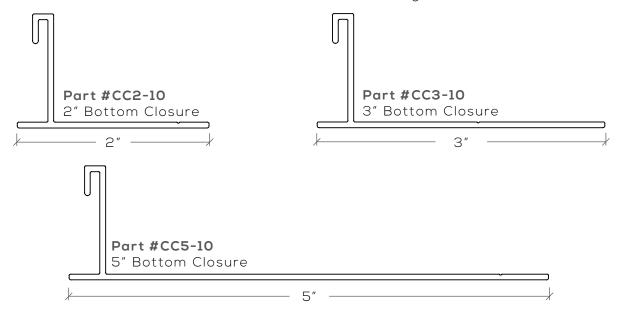
AVAILABLE COLORS:

BOTTOM CLOSURE

<u>Content</u>: Aluminum Alloy



- ◆ Standard Length Available: 10' (120")
- Can be precut to specified sizes or shipped in full length pieces.



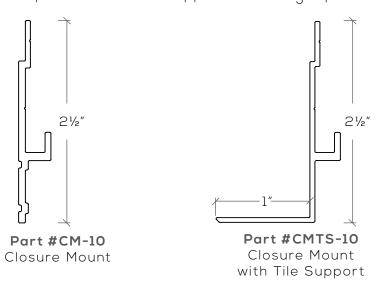
AVAILABLE COLORS:

CLOSURE MOUNT

<u>Content</u>: Aluminum Alloy



- Standard Length Available: 10' (120")
- ♦ Can be precut to specified sizes or shipped in full length pieces.





To download individual data sheets on these accessories and more, please visit WTShade.com.